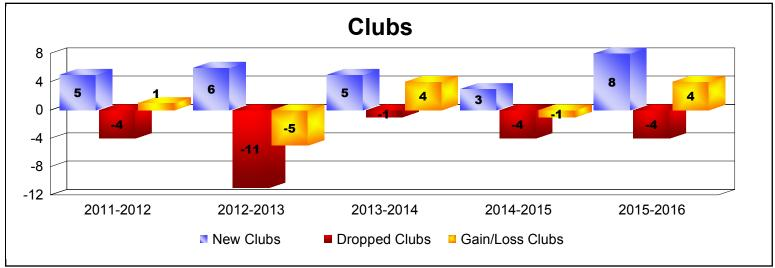
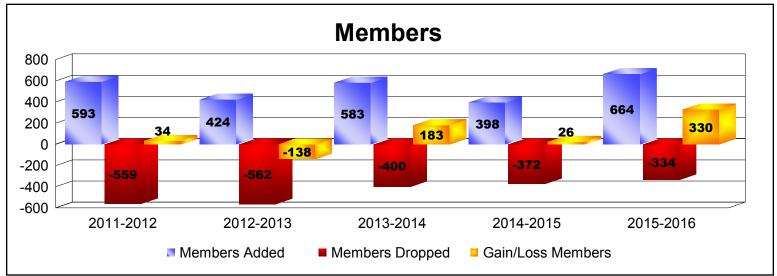
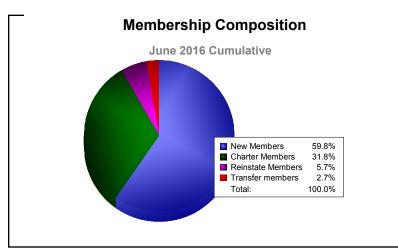
District 323 H2

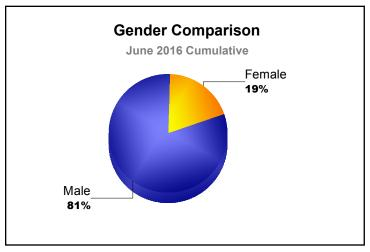
As of June 2016 Cumulative

Year	New Clubs	Dropped Clubs	Gain/ Loss Clubs	New Members	Charter Members	Reinstate Members	Transfer Members	Total Member Added	Total Members Dropped	Gain/ Loss Members
2011-2012	5	-4	1	349	154	87	3	593	-559	34
2012-2013	6	-11	-5	244	153	18	9	424	-562	-138
2013-2014	5	-1	4	296	215	61	11	583	-400	183
2014-2015	3	-4	-1	272	82	31	13	398	-372	26
2015-2016	8	-4	4	397	211	38	18	664	-334	330
Average	5	-5	1	312	163	47	11	532	-445	87









MBR0065 Page 1 of 1 9/15/2016 10:44:27AM